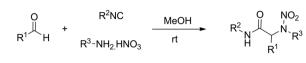
## **Chemical Communications**

Q1

Q2



18 examples up to 93% yield

# N-N bond formation in Ugi processes: from nitric acid to libraries of nitramines

Valentina Mercalli, Aude Nyadanu, Marie Cordier, Gian Cesare Tron,\* Laurence Grimaud\* and Laurent El Kaim\*

N–N bond formation in Ugi processes: from nitric acid to libraries of nitramines.

#### Please check this proof carefully. Our staff will not read it in detail after you have returned it.

Translation errors between word-processor files and typesetting systems can occur so the whole proof needs to be read. Please pay particular attention to: tabulated material; equations; numerical data; figures and graphics; and references. If you have not already indicated the corresponding author(s) please mark their name(s) with an asterisk. Please e-mail a list of corrections or the PDF with electronic notes attached – do not change the text within the PDF file or send a revised manuscript. Corrections at this stage should be minor and not involve extensive changes. All corrections must be sent at the same time.

## Please bear in mind that minor layout improvements, e.g. in line breaking, table widths and graphic placement, are routinely applied to the final version.

Please note that, in the typefaces we use, an italic vee looks like this: v, and a Greek nu looks like this: v.

We will publish articles on the web as soon as possible after receiving your corrections; no late corrections will be made.

Please return your final corrections, where possible within 48 hours of receipt, by e-mail to: chemcomm@rsc.org

### Queries for the attention of the authors

#### Journal: ChemComm

#### Paper: c6cc10288c

#### Title: N-N bond formation in Ugi processes: from nitric acid to libraries of nitramines

Editor's queries are marked on your proof like this **Q1**, **Q2**, etc. and for your convenience line numbers are indicated like this 5, 10, 15, ...

Please ensure that all queries are answered when returning your proof corrections so that publication of your article is not delayed.

Query reference	Query	Remarks
Q1	For your information: You can cite this article before you receive notification of the page numbers by using the following format: (authors), Chem. Commun., (year), DOI: 10.1039/c6cc10288c.	
Q2	Please carefully check the spelling of all author names. This is important for the correct indexing and future citation of your article. No late corrections can be made.	
Q3	Please check that the inserted CCDC number is correct.	
Q4	Ref. 1 <i>m</i> : Please provide the page (or article) number(s).	

# ChemComm



### COMMUNICATION



Q1 Q2

10

15

1

10

45

50

Cite this: DOI: 10.1039/c6cc10288c

Received 28th December 2016. Accepted 20th January 2017

15 DOI: 10.1039/c6cc10288c

rsc.li/chemcomm

The Ugi reaction has drawn considerable attention over the years 20 leading to numerous libraries of heterocycles and various extensions changing the nature of the components of the coupling. We report here the use of nitric acid as carboxylic acids surrogates, displaying the first aminative Ugi-type reaction leading to nitramines.

- The success encountered by the use of the Passerini and Ugi 25 reactions for the preparation of libraries of bioactive compounds has led to a renewal of isocyanide chemistry in the last two decades.<sup>1</sup> The potential of the Ugi reactions, in particular, has been widely explored through extensive modifications of
- 30 the initial partners of the coupling. For most of these studies, the functional tolerance of the coupling allowed the addition of further reactive centers prone to cyclise after an initial Ugi reaction (the so-called Ugi post-condensations).<sup>2</sup> Extensions associated with modifications of the Ugi reaction mechanism
- 35 are less documented due to a complex reaction cascade with each partner acting at the different stages of the mechanism. This is particularly the case of the acidic component which participates in the initial electrophilic activation of the imine but also plays a key role in the final formation of the Ugi
- 40adduct.<sup>3</sup> Thus, the replacement of the carboxylic acid has only been proposed with a reduced number of acids: thiocarboxylic

<sup>a</sup> Laboratoire de Synthèse Organique, CNRS, Ecole Polytechnique, ENSTA ParisTech- UMR 7652, Université Paris-Saclay, 828 Bd des Maréchaux, 91128 Palaiseau, France. E-mail: laurent.elkaim@ensta-paristech.fr

<sup>b</sup> Dipartimento di Scienze del Farmaco, Università degli Studi del Piemonte Orientale "A. Avogadro", largo Donegani 2, 28100 Novara, Italy. E-mail: giancesare.tron@uniupo.it

<sup>c</sup> Ecole normale supérieure, PSL Research University, UPMC Univ Paris 06, CNRS, Département de Chimie, PASTEUR, 24, rue Lhomond, 75005 Paris, France

<sup>d</sup> Sorbonne Universités, UPMC Univ Paris 06, ENS, CNRS, PASTEUR, 75005 Paris, France. E-mail: Laurence.grimaud@ens.fr

- <sup>e</sup> Laboratoire de Chimie Moléculaire, UMR 9168, Department of Chemistry, Ecole Polytechnique, CNRS, 91128, Palaiseau Cedex, France
- † Electronic supplementary information (ESI) available: Details of experimental procedures,  $^1\mathrm{H}$  NMR and  $^{13}\mathrm{C}$  NMR spectra for all unknown compounds. CCDC

1524126. For ESI and crystallographic data in CIF or other electronic format see DOI: 10.1039/c6cc10288c

acids still involving a Mumm rearrangement,<sup>4</sup> isocyanic and isothiocyanic acids leading to hydantoin derivatives<sup>5</sup> via a final 20 cyclization, hydrazoic acid forming tetrazoles in an electrocyclization process,<sup>6</sup> electron-poor phenols with a final Smiles rearrangement,7 and squaric acid8 and hydroxy-tropolone9 which behave similarly.

In most of these extensions, the initial amine partner is 25 involved in a final N-C bond formation as observed in the Nacylation step of the Mumm rearrangement or the N-arylation of the Smiles rearrangement. Herein, we wish to report the use of nitric acid leading to the first N-N bond formation with the amine partner of the Ugi reaction (Scheme 1). 30

Strong mineral acids are known to trigger both Ugi and Passerini reactions but these acidic components have led to very few useful synthetic applications. Indeed, the strong activation of the carbonyl component is counterbalanced by the instability of the isocyanide in the presence of strong acids

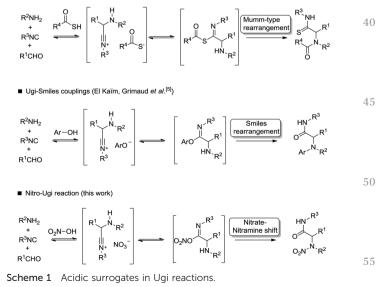
Thiocarboxylic acids in Ugi reaction (Domling et al.<sup>[4]</sup>)

N–N bond formation in Ugi processes: from nitric

Valentina Mercalli,<sup>ab</sup> Aude Nyadanu,<sup>acd</sup> Marie Cordier,<sup>e</sup> Gian Cesare Tron,\*<sup>b</sup>

acid to libraries of nitramines\*

Laurence Grimaud\*<sup>cd</sup> and Laurent El Kaim\*<sup>a</sup>



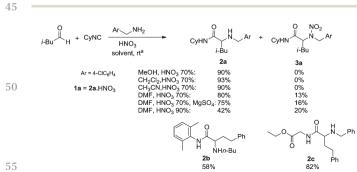
This journal is © The Royal Society of Chemistry 2017

35

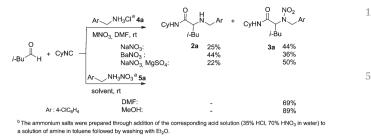
#### Communication

- 1 together with the weak nucleophilicity of the associated counter-anion. The latter point leads to important competitions in the attack of the intermediate nitrilium by the stabilized anion, the solvent, water or even the intermediate amines in the
- case of Ugi reactions.<sup>10</sup> Thus strong mineral acids (HCl, H<sub>2</sub>SO<sub>4</sub>, 5 HNO<sub>3</sub> or H<sub>3</sub>PO<sub>4</sub>) have been reported in the Passerini reaction but require a large excess of the carbonyl derivative to form hydroxyamide derivatives in good yields.<sup>11</sup> Although their stoichiometric use in the Ugi reaction is not hampered by the high
- acidity of the medium, the few available reports are mostly 10 limited to secondary amines<sup>12</sup> or present important competition with the Passerini reaction.<sup>10</sup> These difficulties together with the high synthetic potential of these acids towards undisclosed N-S, N-P or N-N Ugi adducts was challenging enough 15 to re-evaluate some of these reactions. Nitric acid with its single
- hydroxy group appeared to be the best candidate for this study. When equimolar amounts of para-chlorobenzyl amine, cyclohexyl isocyanide, isovaleraldehyde and nitric acid used as a 70% aqueous solution were mixed in methanol (0.3 M), we
- 20 observed the formation of a white precipitate. After two hours, the precipitate could be either separated by filtration and washing with diethyl ether to afford the ammonium nitrate 1a obtained in 90% isolated yield or the mixture could be directly treated by a sodium hydrogenearbonate solution to
- afford after extraction with diethyl ether the amine 2a with the 25 same yield (Scheme 2). Working in dichloromethane or acetonitrile instead of MeOH afforded 2a in comparable yields. Other starting Ugi components afforded similar results when the reaction was performed in CH<sub>2</sub>Cl<sub>2</sub> with 70% nitric acid; 2b
- 30 and 2c were obtained after basic treatment without observing any precipitation in the medium in these cases (Scheme 2). Working in DMF was more rewarding as besides 2a obtained in 75% yield, the expected nitramine 3a could be isolated as a side product in a poor 13% yield. Adding magnesium sulfate to the 35 mixture just gave a small increase and a more concentrated nitric acid (90%) allowed us to reach 20% (Scheme 2).

We next started to evaluate the use of nitrate salts together with various ammonium salts as the starting amine to optimize conditions with a lower amount of water in the solvent. 40 Although sodium nitrate together with ammonium chloride 4a allowed the improvement of the yields in DMF, the best results were obtained with ammonium nitrate 5a,<sup>13,14</sup> which gave nitramine 3a in 69% isolated yield (Scheme 3). An even



Scheme 2 Ugi-type reaction with nitric acid in various solvents.

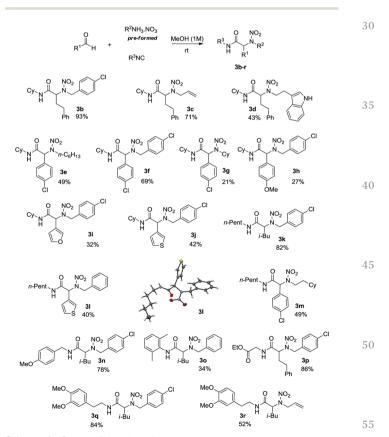




better 89% isolated vield was obtained when the same reaction was conducted in MeOH. The structure of 3a was further confirmed through the nitration of amine 2a under standard conditions (nitric acid and acetic anhydride).<sup>15</sup>

With this set of optimized conditions in hands, the scope of this new nitramine synthesis was further examined (Scheme 4).<sup>16</sup>

The reaction turned out to be efficient with both aliphatic (3a-d) and aromatic aldehydes (3e-i). The range of isocyanides successfully involved in this coupling is rather wide. Indeed, alkyl (3a-m, 3q-r), benzyl (3n), aryl (3o) or isocyanoacetate (3p) derivatives gave the desired products in moderate to good yields. Surprisingly, no desired product could be isolated from the reaction of tert-butylisocyanide probably due to its particular acidic sensitivity. The isolation and X-ray analyses of compound 31 further confirmed the structure of the products formed in this new nitric acid-promoted Ugi reaction.<sup>17</sup>



Scheme 4 Scope of the nitramine synthesis.

25

20

10

15

10

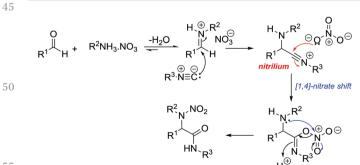
25

Concerning the amine partner in this coupling, the reaction proceeded smoothly with aliphatic (3e, 3m), allylic (3c, 3r) and benzylic (3a-b, 3n-q) amines. However, no reaction was observed when using aniline, probably because of its lower nucleophilicity. Secondary amines such as pyrrolidine fail to afford the expected Ugi nitramide probably because of an unfavorable [1,3]-shift of the nitro group, the ketoamide 6 could just be isolated in low yield (Scheme 5). Similarly, no distal nitration could be observed with piperazine in contrast to the Ugi reaction with carboxylic acids (Scheme 5).<sup>18</sup>

By analogy with the mechanism of the classical Ugi reaction,<sup>19</sup> we can propose a plausible pathway involving the intermolecular trapping of the nitrilium by the nitrate anion. The resulting nitroimidate could further evolve through a [1,4]-shift of the nitro according to a Mumm-type transfer, to give the corresponding nitramine as depicted in Scheme 6.<sup>20</sup>

Nitramines are usually prepared through nitration of their related amine derivatives.<sup>15</sup> They are mostly known for their use as energetic materials and explosives<sup>21</sup> but also display some interesting applications as synthetic intermediates.<sup>22</sup> They can be easily reduced to hydrazine and nitrosamine derivatives.<sup>23</sup> Their biological activities have been mostly exploited in the agrochemical field with some promising herbicide and fungicide activities.<sup>24</sup>

To conclude, we have re-examined the use of strong mineral acids in isocyanide-based multicomponent reactions. The use of nitric acid was just reported once before as a catalyst in Passerini reactions with water as final nucleophilic trapping agents. The use of stoichiometric amount of acid in the absence of water ensures an efficient trapping of the intermediate nitrilium by the moderately nucleophilic nitrate anion followed by an intramolecular nitration. The extension of this approach



55

40

Scheme 6 Plausible mechanism for the nitramine formation.

1

5

10

15

20

35

40

50

55

to other families of strong acid (phosphonic and sulfonic acids) is under study in our research group as well as the potential applications of the newly obtained Ugi nitramines.

#### Notes and references

- 1 (a) J. Zhu and H. Bienaymé, Multicomponent reactions, Wiley-VCH, Weinheim, 2005; (b) A. Dömling and I. Ugi, Angew. Chem., Int. Ed. 2000, 39, 3168-3210; (c) H. Bienavmé, C. Hulme, G. Oddon and P. Schmitt, Chem. - Eur. J., 2000, 6, 3321-3329; (d) A. Dömling, Curr. Opin. Chem. Biol., 2002, 6, 306-313; (e) I. Ugi, B. Werner and A. Dömling, *Molecules*, 2003, 8, 53–66; (f) R. V. A. Orru and M. de Greef, Synthesis, 2003, 1471-1499; (g) C. Hulme and V. Gore, Curr. Med. Chem., 2003, 10, 51-80; (h) A. Dömling, Chem. Rev., 2006, 106, 17-89; (i) A. Dömling, K. Wang and W. Wang, Chem. Rev., 2012, 112, 3083-3135; (j) Multicomponent Reactions in Organic Synthesis, ed. J. Zhu, Q. Wang and M. -X. Wang, Wiley-VCH, Weinheim, Germany, 2014; (k) V. P. Boyarskiy, N. A. Bokach, K. V. Luzyanin and V. Y. Kukushkin, Chem. Rev., 2015, 115, 2698-2779; (1) A. Varadi, T. C. Palmer, R. N. Dardashti and S. Majumdar, Molecules, 2016, 21, 19; (m) M. Giustiniano, A. Basso, V. Mercalli, A. Massarotti, E. Novellino, G. C. Tron and J. Zhu, Chem. Soc. Rev., 2016, DOI: 04 10.1039/C6CS00444J, ASAP.
- 2 L. Banfi, A. Basso and R. Riva, Synthesis of heterocycles through classical Ugi and Passerini reactions, *Topics in Heterocyclic Chemistry*, 2010, Spinger-Verlag, Berlin/Heidelberg, vol. 23, pp. 1–40.
- 3 L. El Kaim and L. Grimaud, Ugi and Passerini Reactions with Carboxylic Acid Surrogates, in *Isocyanide Chemistry: Application in Synthesis and Material Science*, ed. V. G. Nenajdenko, Wiley-VCH Verlag GmbH, Weinheim, Germany, 2012.
- 4 (a) S. Heck and A. Dömling, Synlett, 2000, 424–426; (b) U. Kazmaier and S. Ackermann, Org. Biomol. Chem., 2005, 3, 3184–3187;
  (c) J. Kolb, B. Beck and A. Dömling, Tetrahedron Lett., 2002, 43, 6897–6901; (d) B. Henkel, B. Westner and A. Dömling, Synlett, 2003, 2410–2412; (e) J. Kolb, B. Beck, M. Almstetter, S. Heck, E. Herdtweck and A. Dömling, Mol. Diversity, 2003, 6, 297–313; (f) M. Umkehrer, J. Kolb, C. Burdack and W. Hiller, Synlett, 2005, 79–82;
  (g) A. V. Gulevich, E. S. Balenkova and V. G. Nenajdenko, J. Org. Chem., 2007, 72, 7878–7885.
- 5 (a) I. Ugi, F. K. Rosendhal and F. Bodesheim, Justus Liebigs Ann. Chem., 1963, 666, 54–61; (b) I. Ugi and K. Offerman, Chem. Ber., 1964, 97, 2276–2281; (c) A. I. Polyakov, L. A. Medvedeva, O. A. Dyachenko, A. B. Zolotoi and L. O. Atovmyan, Khim. Geterotsikl. Soedin., 1986, 1, 53–61; (d) K. M. Short, B. W. Ching and A. M. M. Mjalli, Tetrahedron Lett., 1996, 37, 7489–7492; (e) R. Bossio, S. Marcaccini and R. Pepino, Liebigs Ann. Chem., 1993, 1229–1231.
- 6 (a) I. Ugi and C. Steinbrückner, *Chem. Ber.*, 1961, 94, 734–742. For some more recent uses, see:; (b) T. Nixey, M. Kelly and C. Hulme, *Tetrahedron Lett.*, 2000, 41, 8729–8733; (c) C. F. Marcos, S. Marcaccini, G. Menchi, R. Pepino and T. Torroba, *Tetrahedron Lett.*, 2008, 49, 149–152.
- 7 (a) L. El Kaim, L. Grimaud and J. Oble, Angew. Chem., Int. Ed., 2005, 44, 7961–7964; (b) L. El Kaim, M. Gizolme, L. Grimaud and J. Oble, J. Org. Chem., 2007, 72, 4169–4180; For reviews on Ugi–Smiles reactions, see: (c) L. El Kaïm and L. Grimaud, Mol. Diversity, 2010, 14, 855–867; (d) L. El Kaïm and L. Grimaud, Eur. J. Org. Chem., 2014, 7749–7762.
- 8 K. Aknin, M. Gauriot, J. Totobenazara, N. Deguine, R. Deprez-Poulain,
   B. Deprez and J. Charton, *Tetrahedron Lett.*, 2012, 53, 458–461.
- 9 A. Massoudi, I. Amini, A. Ramazani, F. Z. Nasrabadi and Y. Ahmadi, Bull. Korean Chem. Soc., 2012, 33, 39–42.
- 10 I. W. McFarland, J. Org. Chem., 1963, 28, 2179-2181.
- (a) I. Hagedorn and U. Eholzer, *Chem. Ber.*, 1965, 98, 936–940;
  (b) S. Konig, S. Lohberger and I. Ugi, *Synthesis*, 1993, 1233–1234;
  (c) B. Zeeh, *Tetrahedron*, 1968, 24, 6663–6669.
- 12 (a) For the use of stoichiometric amount of HCl, see ref. 7a; (b) For the use of sulfonic acid and enamines, see: C. Masdeu, J. L. Diaz, M. Miguel, O. Jimenez and R. Lavilla, *Tetrahedron Lett.*, 2004, 45, 7907–7909.
- 13 **Caution**: Though no explosion has been reported with ammonium nitrate prepared from primary amines, great care should be taken with small amines with one to three carbons due to the known sensibility of ammonium nitrate ( $NH_4NO_3$ ).

1

5

10

15

- 1 14 All the ammonium nitrates displayed in this study were prepared through dropwise addition of HNO<sub>3</sub> 70% (1 equiv.) to a solution of the amine (1 equiv.) in toluene (1 M). The reactions were stirred at room temperature for 30 minutes. The precipitates were filtrated off, washed with  $Et_2O$ , and used without further purifications. When no precipitate is formed, the crude ammonium nitrate can be dried
  - by azeotropic removal of water with toluene, followed by evaporation of solvent under reduced pressure.
  - 15 H. E. Ungnade and L. W. Kissinger, *J. Org. Chem.*, 1965, **30**, 354–359. 16 Typical procedure given for **3a**: the ammonium nitrate salt **5a** (204 mg, 1.0 mmol, 1 equiv.) was added in MeOH (0.3 M), followed by the addition of isovaleraldehyde (107  $\mu$ L, 1.0 mmol, 1.0 equiv.), and cyclohexylisocyanide (124  $\mu$ L, 1.0 mmol, 1.0 equiv.). The reaction was stirred at room temperature under argon overnight. After the
- evaporation of the solvent, purification by column chromatography (eluents: PE/EtOAc 9:1, 8:2) to afford **3a** as an amorphous solid (342 mg, yield 89%). <sup>1</sup>H NMR (400 MHz, CDCl<sub>3</sub>)  $\delta$  (ppm) 7.32–7.26 (m, 4H), 6.18 (d, *J* = 8.0 Hz, 1H), 5.21 (t, *J* = 7.5 Hz, 1H), 5.05 (d, *J* = 16.1 Hz, 1H), 4.88 (d, *J* = 16.1 Hz, 1H), 3.73–3.68 (m, 1H), 1.92–1.85 (m, 2H) 1.71 1.75 (m, 2H)
- <sup>15</sup> (m, 2H), 1.71–1.58 (m, 5H), 1.56–1.48 (m, 1H), 1.39–1.27 (m, 2H), 1.21–1.06 (m, 3H), 0.96 (d, J = 6.6 Hz, 3H), 0.90 (d, J = 6.6 Hz, 3H).<sup>13</sup>C NMR (100 MHz, CDCl<sub>3</sub>)  $\delta$  (ppm) 166.7, 134.0, 133.7, 129.2, 128.8, 61.8, 51.3, 48.8, 38.1, 32.7, 32.6, 25.4, 25.0, 24.7, 22.4, 22.3. IR (thin film) 3418, 3058, 2858, 1682, 1516, 1371, 1289, 899 $\nu_{max}/cm^{-1}$ . HRMS m/z: [M]<sup>+•</sup> calcd for C<sub>19</sub>H<sub>28</sub>ClN<sub>3</sub>O<sub>3</sub>: 381.1819; calcd for [M – NO<sub>2</sub>]<sup>+•</sup>: 335.189016 found: 335.1880 [M – NO<sub>2</sub>]<sup>+•</sup>.
- 17 The crystallographic data for compounds 3l can be obtained free of charge under the reference CCDC 1524126 from the Cambridge

Crystallographic Data Centre at www.ccdc.cam.ac.uk/data\_ request\_cif.

- 18 G. B. Giovenzana, G. C. Tron, S. D. Paola, I. G. Menegotto and T. Pirali, Angew. Chem., Int. Ed., 2006, 45, 1099–1102.
- 19 N. Chéron, R. Ramozzi, L. El Kaim, L. Grimaud and P. Fleurat-Lessard, J. Org. Chem., 2012, 77, 1361–1366.
- 20 The use of *N*-hydroxysuccinimides in the Passerini reaction was recently published; although the reaction does not lead to N–N bond formation, its mechanism might involve a related N–O fragmentation: A. L. Chandgude and A. Domling, *Org. Lett.*, 2016, **18**, 6396–6399.
- 21 (a) E. F. Witucki, E. R. Wilson, J. E. Flanagan and M. B. Frankel, J. Chem. Eng. Data, 1983, 28, 285–286; (b) T. Brill and Y. Oyumi, J. Phys. Chem., 1986, 90, 6848–6853; (c) J. Song, Z. Zhou, X. Dong, H. Huang, D. Cao, L. Liang, K. Wang, J. Zhang, F. Chen and Y. Wu, J. Mater. Chem., 2012, 22, 3201–3209; (d) J. Zhang, C. He, D. A. Parrish and J. M. Shreeve, Chem. – Eur. J., 2013, 19, 8929–8936.
- (a) H. J. Shine, J. Zygmunt, M. L. Brownawell and J. S. Filippo, *J. Am. Chem. Soc.*, 1984, **106**, 3610–3613; (b) O. Gorchs, M. Hernandez, L. Garriga, E. Pedroso, A. Grandas and J. Farras, *Org. Lett.*, 2002, **4**, 1827–1830.
- 23 (a) P. d. Armos, C. G. Francisco, R. Hernandez and E. Suarez, *Tetrahedron Lett.*, 1986, 27, 3195–3198; (b) X. Pan and Z. Liu, *Tetrahedron*, 2014, 70, 4602–4610.
- 24 (a) B. Cross, R. Hill and W. H. Gastrock, *Phenylnitramine herbicides*, US Pat., US 3844762, 1974; (b) B. Cross and D. H. Dawe, *Fungicidal phenylnitramines and new phenylnitramines*, US Pat., US 4130645, 1978; (c) Y. Wang, Z. Bai, Z. Wei, S. Xu, X. Li and J. Li, *Res. Chem. Intermed.*, 2011, 37, 1029–1039.

25

30

35

40

45

50

30

25

10

35

40

45

50

55

55